Installation Guide for EB-030 V1.0

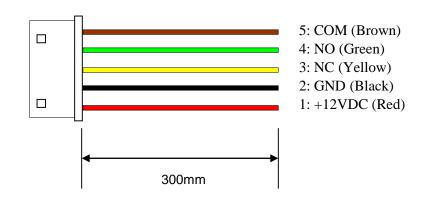
Proximity touch-sensitive exit button



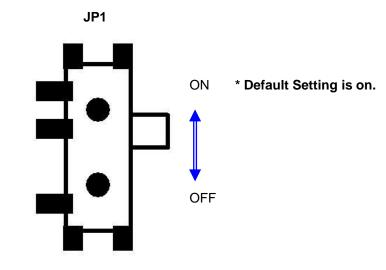
Doc Ver1.0 Dec.,06.2012 R&D Center Union Community Co., Ltd.



External Cable (5P)

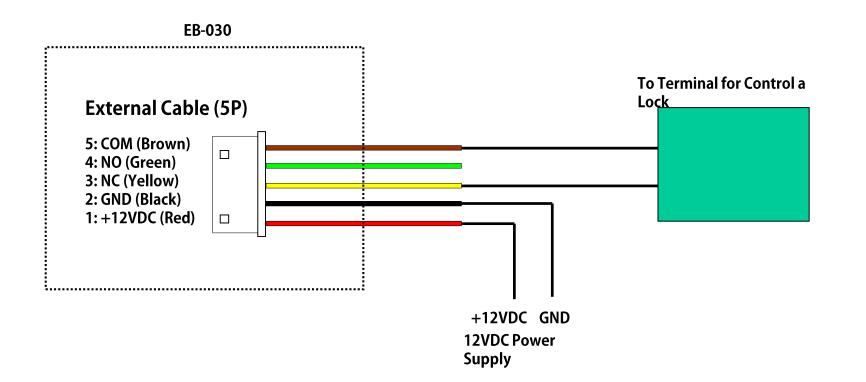






3. How to Connect the External Cable

3.1. Connecting Cables For the NC Type

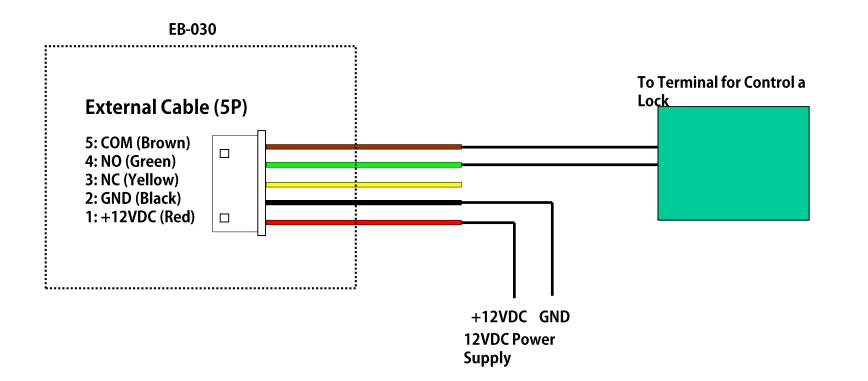


* You must supply +12VDC Power to the terminal after completing the installation of the EB-030 because of touch-sensitive type specification. Otherwise, it may not operate properly.

COMMU

3. How to Connect the External Cable

3.2. Connecting Cables For the NO Type



* You must supply +12VDC Power to the terminal after completing the installation of the EB-030 because of touch-sensitive type specification. Otherwise, it may not operate properly.

COMMU